

PANGUITCH MUNICIPAL AIRPORT (U55)

PANGUITCH, UTAH



EACH UTAH AIRPORT HAS A UNIQUE STORY TO TELL... Panguitch Municipal Airport is located only a twenty-minute drive from Bryce Canyon National Park and supports park visitor traffic as well as emergency access by air in the event of a park emergency. The airport serves as a gateway to Panguitch Lake, where visitors come for fishing and other outdoor recreation activities.





THE AIRPORT'S ANNUAL BENEFITS ARE SIGNIFICANT

The airport's benefit exceeds its annual needs

- \$4.1 million estimated to maintain/improve the airport over the next ten years
- \$412,130 average annual investment need
- \$699,600 in annual economic benefit



DID YOU KNOW PANGUITCH MUNICIPAL AIRPORT CREATES...



ALL ECONOMIC IMPACTS BY MEASURE AND CATEGORY FOR **PANGUITCH MUNICIPAL AIRPORT ANNUAL ECONOMIC EMPLOYMENT PAYROLL SPENDING** ACTIVIT DIRECT INDIRECT/ INDIRECT/ INDIRECT/ INDIRECT/ DIRECT TOTAL DIRECT TOTAL DIRECT TOTAL **INDUCED INDUCED INDUCED INDUCED** <1 <1 \$10,800 \$16,400 \$27,200 \$12,500 \$19,100 \$31,600 \$23,300 \$35,500 \$58,800 and Tenants 2 \$55,500 \$46,400 \$101,900 \$222,200 \$208,300 \$430,500 \$277,700 \$254,700 \$532,400 3 \$27.800 \$18.500 2 \$46,300 \$31,900 \$30,200 \$62,100 \$59,700 \$48,700 \$108,400 Tota \$94,100 \$81,300 \$360,700 \$338,900 \$699,600 2 6 \$175,400 \$266,600 \$257,600 \$524,200



BENEFITS ALSO COME IN THE FORM OF























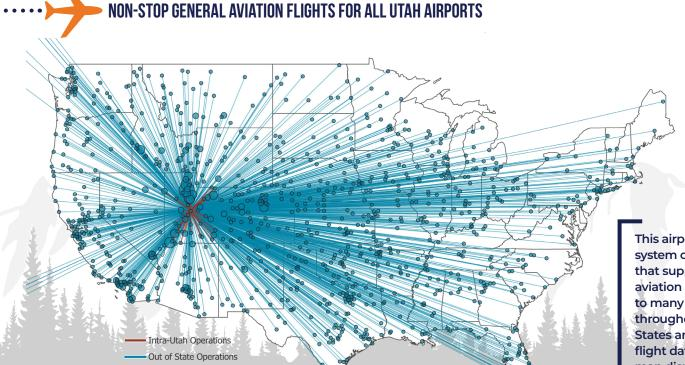


DID YOU KNOW...





UTAH AIRPORTS HAVE
CONNECTIONS TO MORE THAN
1,270 UNIQUE MARKETS IN 50
STATES AND 26 COUNTRIES (100
INTERNATIONAL MARKETS)



This airport is part of a system of Utah airports that support general aviation connectivity to many destinations throughout the United States and beyond. FAA flight data shown on the map displays some of the annual destinations to and from Utah.



AIRPORT SYSTEM ROLE

This airport plays an important role in the functionality and capacity of the Utah system. The role established is based on measurable factors such as:

- Regional Economic Characteristics: agricultural land, oil/gas fields, mining districts, tourism/recreation, etc.
- Strategic Aviation Niche: air cargo, aerial firefighting, air ambulance, based aircraft
- Modal Connectivity: federal freight networks, critical freight routes, rail yards, etc
- Airport Services: runway length, approach type, weather reporting, fuel service, aircraft storage, etc.



UT-I: COMMERCIAL SERVICE 8 AIRPORTS



UT-II: CORPORATE / TOURISM / FREIGHT 16 AIRPORTS



UT-III: RECREATION AND COMMUNITY ACCESS 9 AIRPORTS

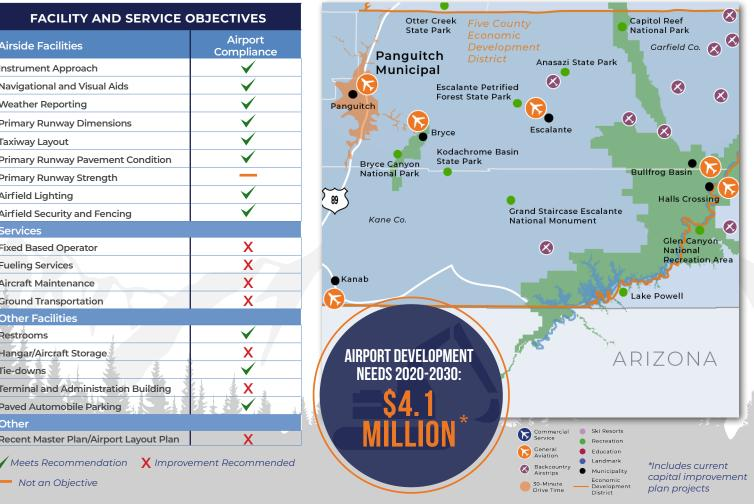


UT-IV: ESSENTIAL ACCESS 13 AIRPORTS

PANGUITCH MUNICIPAL AIRPORT ROLE:

UT-III: RECREATION AND COMMUNITY ACCESS

FACILITY AND SERVICE OBJECTIVES	
Airside Facilities	Airport Compliance
Instrument Approach	\checkmark
Navigational and Visual Aids	\checkmark
Weather Reporting	\checkmark
Primary Runway Dimensions	\checkmark
Taxiway Layout	✓
Primary Runway Pavement Condition	\checkmark
Primary Runway Strength	_
Airfield Lighting	\checkmark
Airfield Security and Fencing	\checkmark
Services	
Fixed Based Operator	X
Fueling Services	X
Aircraft Maintenance	X
Ground Transportation	X
Other Facilities	
Restrooms	✓
Hangar/Aircraft Storage	X
Tie-downs	Y
Terminal and Administration Building	X
Paved Automobile Parking	法许多人家
Other	
Recent Master Plan/Airport Layout Plan	X





INCLUDING SLC

TOTAL ANNUAL STATEWIDE ECONOMIC IMPACTS FOR ALL UTAH AIRPORTS



STATEWIDE EMPLOYMENT



STATEWIDE PAYROLL



STATEWIDE SPENDING



STATEWIDE ANNUAL **ECONOMIC ACTIVITY**



STATEWIDE TAX REVENUE

ECONOMIC IMPACT

15 AIRPORTS

IMPACTS UP TO \$1 MILLION

12 AIRPORTS

HAVE ANNUAL ECONOMIC HAVE ANNUAL ECONOMIC IMPACTS OF \$1 MILLION TO \$5 MILLION

5 AIRPORTS

HAVE ANNUAL **ECONOMIC IMPACTS OF** \$5 MILLION to \$10 MILLION

14 AIRPORTS

HAVE ANNUAL ECONOMIC **IMPACTS OF**

\$10 MILLION OR MORE

ANNUAL VISITORS

ARRIVING BYAIR

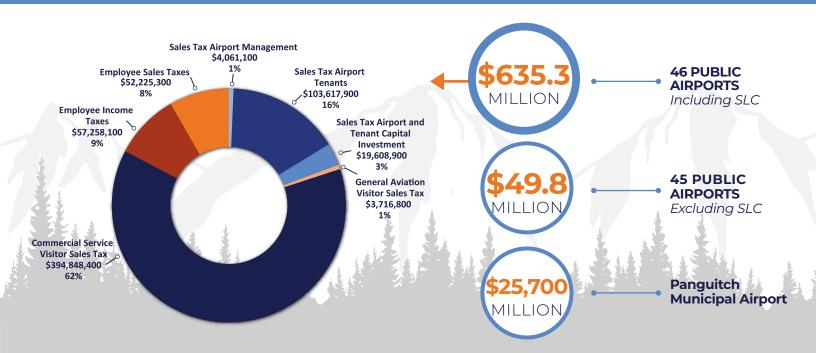
COMMERCIAL **AIRLINE VISITORS** 204,000 Excluding SLC

180,000

GENERAL AVIATION VISITORS

137,000 Excluding SLC

ANNUAL STATE AND LOCAL TAX REVENUES GENERATED BY AIRPORT ACTIVITY





METHODOLOGY FOLLOWS FAA GUIDANCE

HOW DO WE FIND ECONOMIC IMPACTS ON AIRPORTS?

Each airport was investigated to identify potential economic impacts from these activity categories:



WHAT DO WE MEASURE?

For all categories, these measures were used to identify the airport's annual economic impact:











PAYROLL







SPENDING





WHAT IS ANNUAL **ECONOMIC ACTIVITY?**

Annual economic activity represents dollars flowing into the economy from payroll and spending.

HOW DO WE GET TOTAL IMPACTS?

Economic impacts reflect not only direct impacts, but also indirect/ induced impacts associated with multiplier effects. Using Utah-specific inputs, the IMPLAN model was used to estimate indirect/induced impacts.



ANNUAL EMPLOYMENT ANNUAL PAYROLL ANNUAL SPENDING ANNUAL ECONOMIC ACTIVITY



TOTAL IMPACTS



FOR MORE INFORMATION:

Utah Division of Aeronautics 135 2400 W, Salt Lake City, UT 84116

